

# **Automizer Helping-Hand**



## Automizer Helping-Hand™

PRODUCTIVITY AND RELIABILITY IN A SINGLE PACKAGE

With thousands of vehicles on the road, Labrie™ stands as a major force in the North American marketplace. The brand is renowned for designing and manufacturing high-quality, innovative waste collection vehicles that endure the test of time, featuring seamless bodies and robust arms. In response to the ever-evolving industry demands, Labrie introduced the Automizer Helping-Hand™ to cater to clients seeking enhanced versatility.

This innovation combines our High Efficiency straight frame ASL body with the smooth and user-friendly Helping-Hand<sup>™</sup> automated arm, resulting in the ultimate combination of efficiency and simplicity. Additionally, a low load sill, along with a curbside access door for hand-loading, further enhance this package of unmatched versatility and seamless performance.

### Laying the foundations for a truly exceptional product.

### **LABRIE™ INNOVATIONS**

With a strong emphasis on innovation, Labrie's engineering team has crafted a comprehensive range of customizable options to cater to even the most stringent customer requirements. We are poised and eager to embrace emerging industry trends and fulfill evolving customer demands. This perpetual cycle of innovation positions Labrie™ as the forefront leader in side loader solutions across North America.

#### **WEIGHT DISTRIBUTION**

Over years of innovation, Labrie™ trucks prioritize ideal weight distribution in all models. Our ongoing objective is to achieve the perfect material balance, ensuring models collect more waste while maintaining the highest legal payload.



#### ENVIROLINK™ HAS LAID THE **FOUNDATIONS FOR A BRAND-NEW ERA** IN TRUCK INTELLIGENCE.

An improved multiplex network and analog system, cameras and monitors, scales, diagnostic tools, safety interlocks, alerts, GPS tracking, and more are now packaged in a more precise, reliable, and efficient Smart Collection Package.

Tailgates ranging rom 0 yd<sup>3</sup> to 6 yd<sup>3</sup> based on body

Up to 850 lbs/yd3

20 yd<sup>3</sup> to 37 yd<sup>3</sup> body sizes available

capacity

Zinc-plated hydraulic tubing

strength

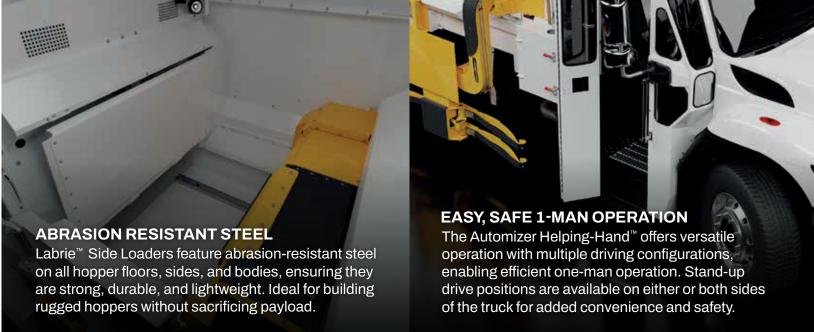
• 13 sec packing cycle

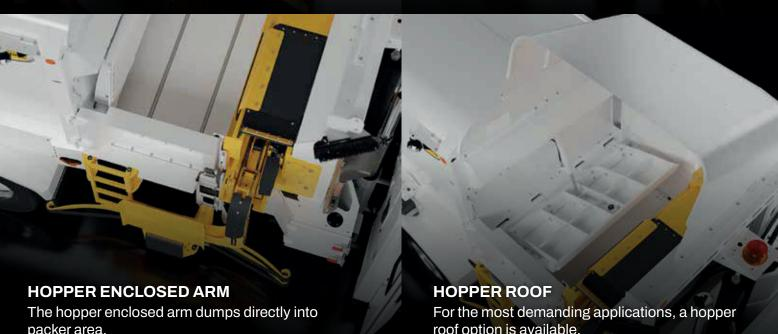
Enclosed hopper to keep waste in



6 yd<sup>3</sup> hopper









offset designs.

### $\textbf{Automizer Helping-Hand}^{\text{\tiny{M}}}\,\textbf{Specifications}$

Body Specifications					
Body Floor	0.157" AR450 175,000psi				
Body Sides (lower)	10ga A1011 80,000psi				
Body Roof	12ga A1011 80,000psi				
Tailgate	12ga A1011 80,000psi				

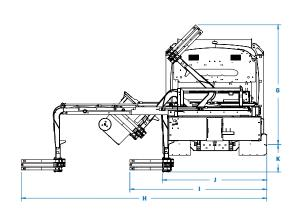
Hopper Specifications	
Hopper Size (yd³)	4
Hopper Floor	1/4" AR450 175,000psi
Hopper Sides (lower)	1/4" AR450 175,000psi

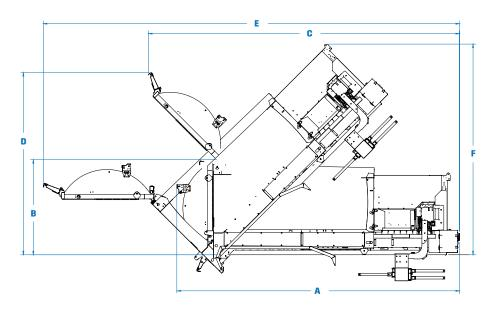
Arm Specification					
Arm Lift Capacity	400 lbs				
Arm Reach	120"				
Swing out	30"				
Arm Controls	Proportional joystick, electric over hydraulic				

Cylinder Specifications					
Body Lifting Cylinder (20 yd³ bodies)	4 stages 6-1/16" bore x 150" stroke				
Body Lifting Cylinder (27-31 yd³ bodies)	4 stages 6-1/16" bore x 180" stroke				
Packer Cylinders	4" bore x 2-1/2" rod x 40" stroke				
Tailgate Cylinders	2-1/2" bore x 1-3/4" rod x 39" stroke				
Arm extension 1st Cylinder	2" bore x 1-1/4" rod x 70" stroke				
Arm extension 2nd Cylinder	2" bore x 1-1/4" rod x 36" stroke				
Lifting Cylinder	3" bore x 1-1/2" rod x 16" stroke				
Grabber Cylinder	1-1/2" bore x 1" rod x 6-1/4" stroke				

al Vane
DY: 20 gpm@700 rpm; M: 16 gpm@700 rpm
50 psi
gal

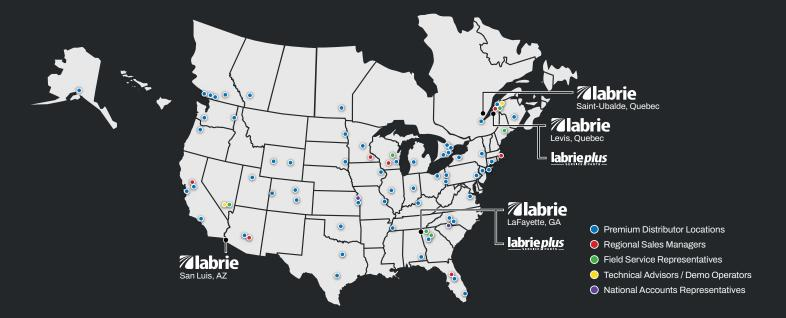
Packer Specifications						
Compaction ratio (lbs/yd³)	900 (650 on single axle chassis)					
Packer Panel Face Plate	1/4" 100QT 100,000psi					
Packer Width	71"					
Packer Height	16"					
Packer Stroke	40"					





Body Dimensions	20yd³ (20+0)	22yd³ (20+2)	24yd³ (20+4)	27yd³ (27+0)	29yd³ (27+2)	31yd³ (27+4)	33yd³ (27+6)	31yd³ (31+0)	33yd³ (31+2)	35yd³ (31+4)	37yd³ (31+6)
A. Overall Length, Tailgate Closed (in.)	244	250	263	284	290	303	318	314	320	333	348
Overall Width (in.)	102	102	102	102	102	102	102	102	102	102	102
B. Overall Height Above Frame, Tailgate Closed (in.)	103	103	103	103	103	103	103	103	103	103	103
C. Overall Length, Tailgate Open (in.)	294	294	294	334	334	334	334	364	364	364	364
D. Overall Height Above Frame, Tailgate Open (in.)	197	197	197	197	197	197	197	197	197	197	197
E. Overall Length, Dumping Position (in.)	408	408	408	447	447	447	447	474	474	474	474
F. Overall Height Above Frame, Dumping Position (in.)	201	201	201	228	228	228	228	242	242	242	242
G. Overall Height Above Frame When Dumping (in.)	117	117	117	117	117	117	117	117	117	117	117
H. Overall Width, Arm Out, Grabber Closed (in.)	243	243	243	243	243	243	243	243	243	243	243
I. Overall Width, Arm In, Grabber Closed (in.)	134	134	134	134	134	134	134	134	134	134	134
J. Overall Width, Arm In, Grabber Open (in.)	102	102	102	102	102	102	102	102	102	102	102
K. Distance between bottom of Grabber and chassis frame rail (in.)	21/27	21/27	21/27	21/27	21/27	21/27	21/27	21/27	21/27	21/27	21/27

Performance Specification	ons		
Arm In (96" reach)	3.6 sec @ 700 rpm	Packer complete cycle without regeneration	12 sec @ 1200 rpm
Arm In (120" reach)	4.5 sec @ 700 rpm	Packer complete cycle with regeneration	14 sec @ 700 rpm
Arm Out (96" reach)	4.8 sec @ 700 rpm	Tailgate Open	21 sec @ 700 rpm
Arm Out (120" reach)	6.0 sec @ 700 rpm	Tailgate Close (with Safety Flow limiter)	26 sec @ 700 rpm
Arm Up	2.5 - 3.0 sec @ 700 rpm	Body Up (depending on body size)	30-40 sec @ 700 rpm
Arm Down	2.5 - 3.0 sec @ 700 rpm	Body Down (depending on body size)	15-25 sec @ 700 rpm
Grabber Open	1.3 - 1.8 sec @ 700 rpm	Crusher panel Up	5 sec @ 700 rpm
Grabber Close	1.0 - 1.5 sec @ 700 rpm	Crusher panel Down	4 sec @ 700 rpm



### Our North American network is dedicated to quality.

Labrie™ trucks are supported by over 30 top-tier distributors spanning across 50+ sites in the US and Canada, guaranteeing a commitment to driving excellence and providing expert support.



Opt for the Labrie™ Pronto Stock Program when a pre-built model makes sense. Benefit from expedited delivery, cost savings, and a wide selection of models designed to cater to even the most demanding collection needs.



With Sourcewell, save time and money by combining the buying power of more than 50,000 government, education, and nonprofit organizations.











### **Alabrie**

175-B, route Marie-Victorin, Lévis, Quebec, Canada, G7A 2T3 Toll Free: 1-800-463-6638 | Telephone: 418-831-8250 sales@labriegroup.com | www.labriegroup.com











#### **United States of America**

1198 Shattuck Industrial Blvd, Lafayette, GA, 30728 Toll Free: 1-800-231-2771

usa.labrieplus.com | partscenter@labrieplus.com

175-A, route Marie-Victorin, Levis, Quebec, Canada, G7A 2T3 Toll Free: 1-877-452-2743

canada.labrieplus.com | labrieplusqc@labrieplus.com